



NDE

Wireless lock with ENGAGE™ technology



Overview

The Schlage® NDE wireless cylindrical lock with ENGAGE™ technology is designed to affordably extend electronic access control deeper into the building beyond traditional perimeter and high security openings. Whether commercial real estate, K-12, higher education, assisted living, medical offices, or multi-family, nearly any facility can benefit from the enhanced security, efficiency, and convenience of upgrading to electronic credentials.

NDE wireless locks simplify installation by combining the lock, credential reader, door position sensor and request-to-exit switch all in one unit. NDE wireless locks utilize standard ND cylindrical door prep and can be installed in minutes with only a Phillips screwdriver; no need to install additional components, drill holes or run wires to each opening. NDE suites with all Schlage ND levers and keyways, as well as most finishes, providing attractive options to meet the requirements of nearly any facility. NDE is ideal for office and suite entries, conference rooms, common area doors, resident units, and sensitive storage areas with a cylindrical door prep.

Built-in Bluetooth® enables NDE wireless locks to connect directly to smart phones and tablets; no need for a proprietary handheld device for set-up and configuration. And with built-in Wi-Fi, NDE locks can connect directly to an existing Wi-Fi network enabling automatic updates to lock configuration and user access. With the ENGAGE cloud-based web and mobile apps, it's easy to configure lock settings, add users, and view audits and alerts from anywhere.

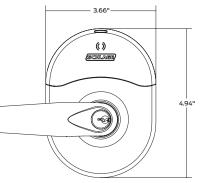
For advanced capabilities including networked real-time communication with the ENGAGE™ Gateway, NDE wireless locks can be managed with software from one of our access control alliance members. For additional details, please refer to the NDE Integrations found in the Alliances menu on our website at us.allegion.com.

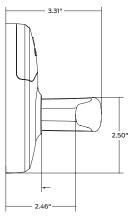
NDE wireless locks are compatible with most proximity and smart credentials including those from Schlage and aptiQ $^\circ$.

Features and benefits

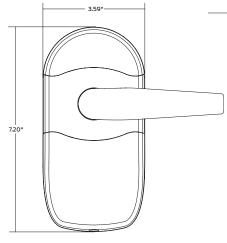
- Designed to be easy to install, connect, manage, and use
- Fits mechanical ND door prep with no additional holes
- Installs in minutes with only a Phillips screwdriver
- Weather resistant design for use on perimeter doors
- Lever handing is field reversible in seconds; no tools required
- Innovative integrated door position sensor requires no additional door prep
- Built-in Bluetooth® enables wireless configuration from smart phones and tablets
- Built-in Wi-Fi® enables automatic daily updates sent directly from host software
- Enables networked real-time communication with the ENGAGE Gateway and software alliances
- Up to 2 years of battery life
- Compatible with major brands of key systems
- ANSI/BHMA A156.25 (Indoor/Outdoor), ANSI/BHMA Grade 1, UL 294, UL10C, FCC Part 15, ADA, RoHS, Industry Canada (IC)

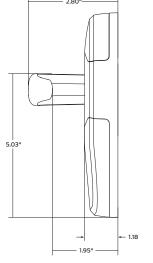
Exterior of the lock





Interior of the lock





Schlage · NDE

Users	Decifications			
	Up to 5,000¹			
Audits	Up to 2,000 ²			
Credential verification time	≤ 1 second ³			
Visual communications	LED (red, amber, green)			
Audible communications	Audible indicator (field configurable)			
Communication standards	 2.4 GHz Wi-Fi® (IEEE 802.1lb/g) WPA2, WPA, WEP, 802.1x Bluetooth low energy (version 4.0) Transport Layer Security (TLS) version 1.0 Advanced Encryption Standard (AES), 256-bit 			
Gateway communication range	Up to 30' in typical building environments. A detailed site survey is recommended. Reference ENGAGE™ Gateway Data Sheet for additional detail.			
Wake-Up on Radio	Responds to command from host in less than 5 seconds when linked to ENGAG Gateway (requires alliance member software)			
Data rate	24 Mbps via Wi-Fi			
Connectivity options	 Mobile (send updates at the lock) Wi-Fi access point (automatic daily updates ⁹) No-Tour with MT20W enrollment reader and smart credentials ENGAGE Gateway (real-time communication) RS-485 to ACP or IP to host 			
Battery life	Up to 2 yrs with 4 AA batteries ⁴			
Operating temperature	Exterior: -31° to 151°F (-35° to 66°C) Interior: 32° to 120°F (0° to 49°C) (battery)			
Operating humidity	0 - 100% non-condensing			
Certifications	ANSI/BHMA A156.25-2013 (Indoor/Outdoor), ANSI/BHMA A156.2-2011, Series 4000, Grade 1, UL 294, UL 10C, CSA C22.2 No. 205-M1983, FCC Part 15, IC RSS-210, ADA, RoHS, ICC ANSI A117.1			

Functions

 Storeroom with Vandlgard®

Available status signals

- Request-to-exit
- Door position
- Interior cover tamper 5
- Magnetic tamper
- Battery status
- Lock/unlock status⁶
- Communication status⁵

Flexible solutions

NDE wireless locks offer connectivity options to fit any size budget or business.

- 1 Mobile
- 2 No-Tour with MT20W
- 3 Wi-Fi
- 4 Real-time with ENGAGE Gateway

ENGAGE™ cloud-based web and mobile applications



The ENGAGE cloud-based web and mobile applications deliver simple and convenient site set-up with basic access management for users and locks. 1,3 Please refer to the ENGAGE data sheet for additional detail.





- Maximum database storage capacity of lock. Can vary upon access control software database capacity when linked with an ENGAGE Gateway RS-485 to ACP.
- ² Maximum audit storage capacity of lock. Can vary upon access control software audit storage capacity when linked with an ENGAGE Gateway RS-485 to ACP.
- Response time does not include latency time of host when linked with an ENGAGE Gateway or when using No-Tour.
- Assuming indoor application, 13.56 MHz CSN credential, 100 actuations and one Wi-Fi update per day.
- Consult your access control software provider for specific scope of support.
- ⁶ Software indicates lock/unlock status based on sequence of events.
- When using the ENGAGE cloud-based access management software.

Mechanical specifications		
Chassis	Cylindrical	
Handing	Right-handed from factory. Field reversible in seconds (no tools required)	
ANSI standard (Meets or exceeds)	ANSI/BHMA A156.25-2013 (Indoor/Outdoor) ANSI/BHMA A156.2-2011, Series 4000, Grade 1	
Door thickness	Standard: 1 ⁵ / ₈ " - 2" (41mm - 51mm) only	
Backset	Standard: 2 ³ / ₄ " (70mm) Optional: 2 ³ / ₈ " (60mm)	
Latch bolt	Standard: 1/2" (12mm) throw deadlatch (steel) Optional: 3/4" (19mm) throw anti-friction deadlatch available for pairs of fire doors	
Levers	Pressure cast zinc, plated	
Strike	Standard: $1^3/_{16}$ " lip, ANSI, DPS, $1^1/_4$ " x 4" Optional: Additional strikes, lip lengths and ANSI strike box available	
Cylinder and keys	Standard: Schlage 6-pin Everest 29 S123 keyway cylinder with two patented keys. Additional keying options available, including standard and interchangable cores, competitor brands, master keying and grand master keying	

Compatible cylinders







Schlage key systems Key-in-lever cylinder		Full size interchangeable core	Small format interchangeable core		
With cylinder PD, ZD		RD	GD		
Construction Core		Т	HD		
Disposable Core			BDC		
Less Cylinder LD		JD	BD		
Compatible cylinders listed above are supported on all levers.					
Sargent - Less Cylinder	LD SAR	JD SAR			
Corbin - Less Cylinder	LD CO6	JD CO6, JD CO7			
Yale - Less cylinder		JD YA6, JD YA7			
Medeco - Less cylinder		JD MED			

Six-pin competitive cylinders listed above are supported on ATH, SPA, RHO, and TLR levers. Seven-pin competitive cylinders listed above are supported on RHO levers.

Multi-technology reader specification		
Frequency	125 kHz proximity and 13.56 MHz smart credential	
Standards	ISO standard 15693 and ISO 14443	
Maximum read range	Up to 1.25" on 125 kHz proximity, up to 0.75" on 13.56 MHz smart credential	
125 kHz proximity credential compatibility	Compatibility: Schlage®, XceedID®, HID®, GE/CASI ProxLite®, AWID® and LenelProx® Schlage credential style formats: Clamshell, ISO card, ISO card with magnetic stripe, keyfob, thin keyfob and PVC adhesive disk	
13.56 MHz smart credential compatibility ²	Secure sector compatibility: Schlage and aptiQ™ MIFARE Classic®, XceedID, Schlage MIFARE Plus®, Schlage and aptiQ MIFARE® DESFire® EV1 with PACSA, Schlage and aptiQ mobile credentials. CSN only compatibility: DESFire, HID iClass®, Inside Contactless Pico Tag®, MIFARE, MIFARE DESFire EV1, ST Microelectronics®, Texas Instruments Tag-It®, Phillips I-Code® Schlage credential style formats: Clamshell, ISO card, ISO card with magnetic stripe, keyfob, thin keyfob, wearable wristband, mobile and PVC adhesive patch	

Benefits of NDE multi-technology readers:

- Reads both proximity (125 kHz) and smart (13.56 MHz) technologies with single device
- NDE multi-technology readers are NFC compatible 1 and enable use with Schlage or aptiQ mobile credentials
- Allows end user to migrate to more secure credentials over time and as budgets permit

 $^{^{\}rm 1}$ Refer to the Schlage/aptiQ mobile credential compatibilty chart for a list of certified devices

 $^{^{\}rm 2}$ No-Tour applications require a 1K Byte Schlage or aptiQ MIFARE smart credential

Ordering information

NDE-80-PD-SPA-626

Series	Function	Lever	Lever style o	Side Finish	Lever style ur	ide Finish	Backset and latch	Strike	Dim	Additional details
1	2	3	4	5	6	7	8	9	10	11

Selections correspond with the numbers above

Standards options are indicated in bold. See price book for specific configuration options.

3	Lever cylinder type			
PD	Schlage 6-pin full cylinder			
	See price book for other SFIC, FSIC and Less Cores options available. Compatible with Schlage, Sargent, Corbin and Yale.			
4/6	Lever style			
ATH	Athens*			
BRK	Boardwalk*			
BRW	Broadway*			
LAT	Latitude			
LON	Longitude			
OME	Omega			
RHO	Rhodes*			
SPA	Sparta*			
TLR	Tubular*			
* Available with tactile surface				

5/7	Finish
626	Satin chrome
605	Bright brass
606	Satin brass
612	Satin bronze
619	Satin nickel
622	Matte black
625	Bright chrome
643e	Aged bronze
626AM	Satin chrome antimicrobial
8	Backset and latch
13-247	2 3/4" backset, deadlatch,
	square corner, 1 1/8" x 2 1/4"

See price book for additional backset and latch options

9	Strike				
10-130	13/16" lip, ANSI, DPS, no box,				
	11/4" x 47/8"				
See price bo	ook for other available strikes				
10	Dim (strike lip length)				
138	1 ³/8" non-standard lip length				
Enter only for non-standard strike lip lengths. See price					
book for oth	er available non-standard lengths				
11	Additional details				
S123	Everest 29				
See price bo	See price book for other available keyway options including				

Lever styles

Levers shown below are representative of the style for NDE, but not identical. The NDE shares the same levers as ND. All NDE locks feature mechanical key override; standard, SFIC or FSIC options available.



Athens





Rhodes



Boardwalk



Longitude



Sparta



Broadway





Tubular

Finishes

Warm tone finishes



605 606 Bright brass Satin brass



master keying



643e Satin bronze

Aged bronze

Cool tone finishes



Satin nickel



Matte black



Bright chrome Satin chrome



Satin chrome with antimicrobial

Allegion, the Allegion logo, aptiQ, ENGAGE technology, the ENGAGE technology logo, Schlage, the Schlage logo and XceedID are trademarks of Allegion plc, its subsidiaries and/or affiliates in the United States and other countries. All other trademarks are the property of their respective owners.

About Allegion

Allegion (NYSE: ALLE) is a global pioneer in safety and security, with leading brands like CISA®, Interflex®, LCN®, Schlage®, SimonsVoss® and Von Duprin®. Focusing on security around the door and adjacent areas, Allegion produces a range of solutions for homes, businesses, schools and other institutions. Allegion is a \$2 billion company, with products sold in almost 130 countries. For more, visit www.allegion.com.



© 2018 Allegion 010409, Rev. 03/18 www.allegion.com/us